Lightweight ARINC Trays





ARINC 600 Lightweight Tray

INTRODUCTION

Carlisle Interconnect Technologies (CarlisleIT) has developed an innovative line of lightweight ARINC trays that are 20% lighter than standard trays. All of our trays are designed and fabricated using top quality aerospace grade materials that meet or exceed ARINC specifications, as well as all civil and military aircraft application criteria. Our special lightweight designs stand up to the most rigorous environmental hazards for in-flight and on-theground operations. Each tray is fully warrantied, ensuring that your avionics systems equipment will fit securely and operate safely. Our trays are engineered so customers can select the right product from off-the-shelf designs or customize a solution that will best fit their requirements. CarlisleIT trays are designed to accommodate positive pressure air cooling systems when installed on a plenum shelf or equipment rack.

FEATURES

- » Over 20% lighter than standard ARINC 600 trays
- » Tested to the following RTCA-DO-160G criteria:
 - Robust Random Vibration: Cat R, Curve B3, B4
 - High Level Short Duration Vibration: Cat H, Curve R
 - Operational Shock: Terminal sawtooth, 6G
 - Crash Safety Impulse: 20G terminal sawtooth
- » RoHS compliant
- » Materials meet flammability, optical smoke density and toxic gas generation requirements.

APPLICATIONS

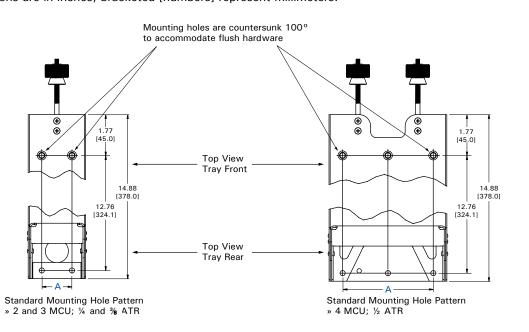
- » Lightweight Trays are direct fit replacements for most ARINC trays.
- » It can be specified individually or as part of a CarlisleIT integrated assembly.
- » Lightweight Trays are ideal for weight critical applications.



Lightweight ARINC Trays

MOUNTING PATTERNS

The following cut away diagrams illustrate standard Front and Rear Mounting Hole placement for ARINC Trays. No. 10 mounting holes are standard on all trays. Note: Dimensions are in inches, bracketed [numbers] represent millimeters.



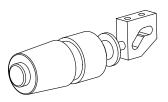
MOUNTING DIMENSIONS: REFERENCE CHART

Need a lightweight tray in a larger size? Contact the factory for availability and lead time on large size lightweight trays.

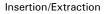
ATR Size	A	MCU Size	A
1/4	1.312 [33.3]	2 MCU	1.312 [33.3]
3/8	2.624 [66.6]	3 MCU	2.624 [66.6]
1/2	3.936 [100.0]	4 MCU	3.936 [100.0]

OPTIONS & ACCESSORIES

Contact facility for full listing of options.

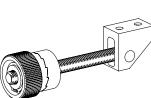






Advanced Thumbscrew

Hold Downs

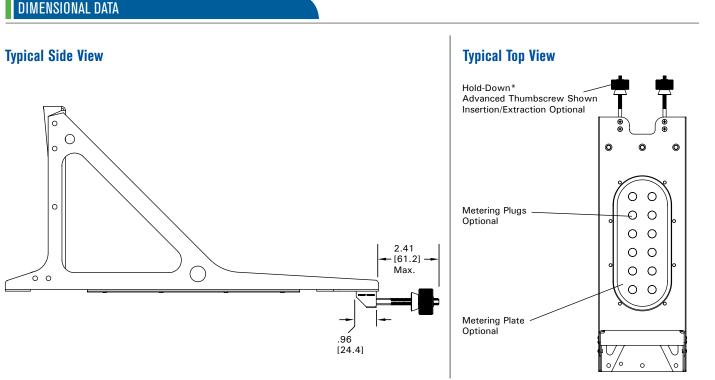


Military Style Thumbscrew



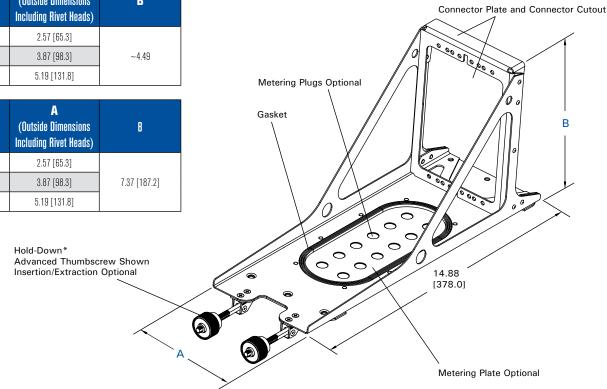
Multiple options available

DIMENSIONAL DATA



ATR Size	A (Outside Dimensions Including Rivet Heads)	В
1⁄4	2.57 [65.3]	
3/8	3.87 [98.3]	~4.49
1/2	5.19 [131.8]	

MCU Size	A (Outside Dimensions Including Rivet Heads)	B
2 MCU	2.57 [65.3]	
3 MCU	3.87 [98.3]	7.37 [187.2]
4 MCU	5.19 [131.8]	



*Hold-Down options include: Insertion/Extraction, Advanced Thumbscrew and Military Style Thumbscrew.

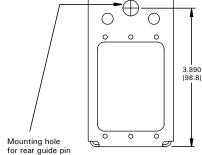
All dimensions shown represent CarlislelT's Standard tray dimensions and frequently requested options. CarlislelT can customize any of these features to suit your specific needs.

Lightweight ARINC Trays

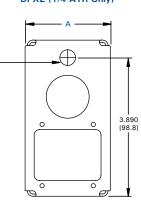
CONNECTOR PLATE DIMENSIONS

For additional size information, special connector plate requirements or dual connector plate designs, please contact the factory. Note: Dimensions are in inches, bracketed [numbers] represent millimeters.

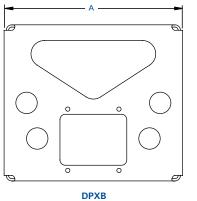
ATR	A
1/4	2.390 [60.7]
3/8	3.690 [93.7]
1/2	5.010 [127.3]

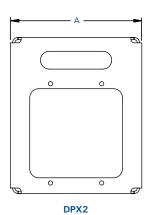


DPX2 (1/4 ATR Only)

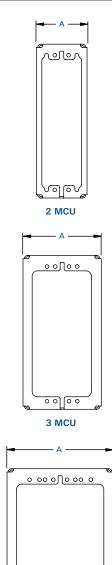


DPXB (1/4 ATR Only)





MCU Dimensions				
MCU	A	Connector Sizes Supported		
2 mcu	2.39 [60.7]	1, 2		
3 MCU 3.69 [93.7]		1, 2		
4 MCU	5.01 [127.3]	1, 2, 3		



0 00 0 0 00 0 4 MCU

Carlisle Interconnect Technologies / 5300 W. Franklin Drive, Franklin, WI 53132 Toll Free - 800.327.9473 / Fax - 414.421.5301 / CarlisleIT.com © Carlisle Interconnect Technologies, 2013. All trademarks, service marks and trade names are property of their respective holding companies. All Rights Reserved.